
# Dynafine<sup>™</sup> "Backsplash" Sander

New Whisper-Quiet Sander, Ideal For Use In Coved Backsplashes.

**Abrasive Capacity:** 3-1/2" (89 mm) x 2-3/4" (70 mm) PSA mounted abrasive sheets

## A Must For All Solid Surface Fabricators!



Unique design of sanding pad, combined with orbital action; provides for a superior finish!





Additional specifications: Air Inlet Thread 1/4" NPT • Hose Size 3/8" (9mm)

#### **Model 58000-**For Fine Finishes

- With 1/32" (.8 mm) diameter orbital action for a superior finish.
- Includes tool with P/N 58021 and 58024 Pads.

## 58010 Versatility Kit

 Includes 58000 tool with all five sanding pads shown below and an assortment of PSA mounted abrasives.



#### Model 58001-For More Aggressive Sanding

- With 3/32" (2.3 mm) diameter orbital action.
- Includes tool with P/N 58021 and 58024 Pads.

### 58010 Versatility Kit

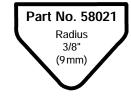
 Includes 58001 tool with all five sanding pads shown below and an assortment of PSA mounted abrasives.



#### **Features**


- Excellent for fabricating solid surface coved backsplashes.
- · Excellent for cleaning metal edges and corners.
- Lightweight...only 1.6 lbs (.73 kg).
- Utilizes 20,000 RPM, air motor.
- Powerful oscillating action.
- Low profile housing for greater operator control to work in hard-toreach areas.
- Lightweight, composite housing with anti-slip ring reduces vibration and is thermal-insulated to prevent cold air transmission to the operator's hand.
- Handle is offset 7° for greater operator comfort and control.
- · Rear exhaust muffler reduces sound levels.
- New lightweight composite 94407 Dynaswivel® Flow Control Speed Regulator is included.
- Uses coated and sponge abrasives (PSA mounted).

# Standard Sanding Pads (Included with tool).





## **Optional Sanding Pads** (Please order separately).



Level

67 dBA

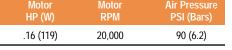
SCFM (LPM)

20 (566)

Part No. 58022

Radius
1/2"
(13 mm)







# Dynafine™ "Backsplash" Sander

### Abrasives and Accessories

## **Dynaswivel Air-Line Connector**

Swivels 360° at two locations which allows an air hose to drop straight to the floor, no matter how the tool is held.


- 94300 Composite Dynaswivel 1/4" NPT.
- 94407 Flow Control Swivel 1/4" NPT.





## 96236 Motor Tune-Up Kit

Includes assorted parts to help maintain motor in tip-top shape.



#### **Abrasives**

Silicon Carbide Sheets (C Weight) 3-1/2" Wide (89 mm) x 2-3/4" (70 mm) Long/PSA with Liner

ABRASIVE GRIT		
120	150	180
93130	93131	93132

**Distributed By:** 

